

## Optimise your performance with big data analytics

LiDAT<sup>®</sup> smartApp is an IT solution which supports port terminals in analysing and optimising cargo handling processes, performed by Liebherr mobile harbour cranes. The focal point is to make the processes faster, more environmentally friendly and more cost efficient. In real-time by transmitting cycle data directly after being generated LiDAT<sup>®</sup> smartApp gives a full overview of the equipment status and the process. By allowing detailed analysis the web application shows up starting points to improve the efficiency of cargo handling processes. A tailor-made feature in the Optimization Package additionally recommends specific optimisation actions.





Detailed analysis of cargo handling process in real-time





Intuitive web application, available for different devices





Connect the smartApp to your own IT infrastructure



### Optimisation

Identification of starting points for optimisation activities



### Tracking

Comprehensive, informative data collection on process and machine statuses



### **Direct access**

Information obtained directly from crane control system, rather than from external sensors





Direct comparison of multiple cranes during definable time periods

# **Benefits**

#### 01 Increased turnover efficiency

On basis of turnover cycles the Position Optimiser calculates the optimal position of both the crane and the hopper in relation to the ship in order to decrease the load path to a minimum. This makes the crane to work at his full performance what optimises the whole logistic chain.

### 02 Cost saving

Optimised turnover processes, projectable downtimes for refuelling and maintenance work minimise standstill times and save costs.

### **03** Eco-friendliness

Efficient turnover processes and reduced hours of non-productive operating minimise the impact on the environment.




**ISO certification** Scan the QR code for more information.

## 04 Increased resale value

Less operation hours plus scheduled and realised maintenances increase the resale value of the crane.

#### 05 Good process and machine overview

Dashboards for machines and definable process timeframes plus a bunch of relevant reports help to keep the overview to draw conclusions and to make decisions.



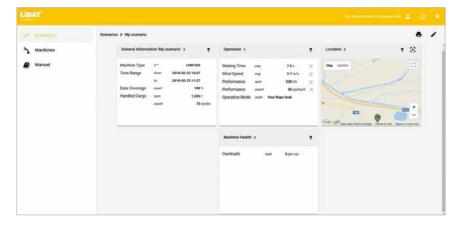
# **Packages and features**

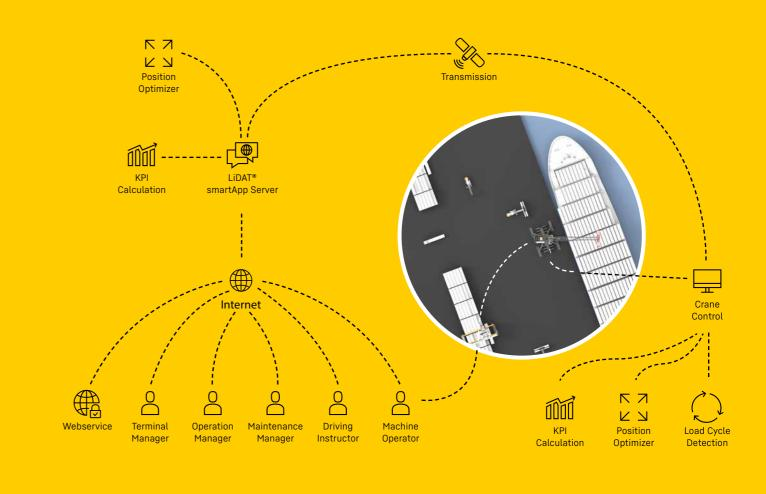
## **Technical description**

#### Basic

#### Features

- Dashboards with basic machine and process data for a quick and easy overview (e.g. current location, handled cargo, operation hours)
- Basic operational key performance indicators
- Relevant data put into graphs
- Reports relating to basic machine data, machine use, safety aspects, messages from the machine control, maintenance and cargo handling

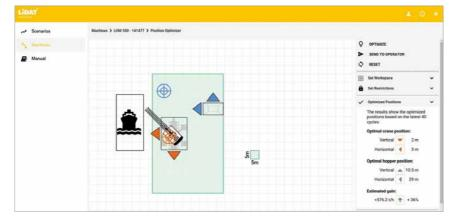




#### **Optimisation**

#### Features

- Extended dashboards relating to operational and optimisation key performance indicators
- Extended reports relating optimisation key performance indicators
- Load Recorder data analysis
- Position Optimiser



#### Maintenance

#### Features

- Extended dashboards relating to machine operation hours, filling
- levels and temperatures
- Extended reports relating to filling levels and machine operation hours
- Operation Monitoring



The relevant data generated and preprocessed by the crane control system during operation are transmitted by the established LiDAT® Technology to the LiDAT® smartApp server to be stored and preprocessed. Authorised users can access and download the processed data via LiDAT® smartApp, a software solution which is designed as web application. Liebherr handles the setup and support of the transmission link, hosts the data and maintains the software during the active user subscription.

Liebherr-MCCtec Rostock GmbH • Liebherrstraße 1 • 18147 Rostock/GERMANY • Phone +49 381 6006 5020 mobile.harbour.crane@liebherr.com • www.liebherr.com • www.facebook.com/LiebherrMaritime