Facts and Figures 2015















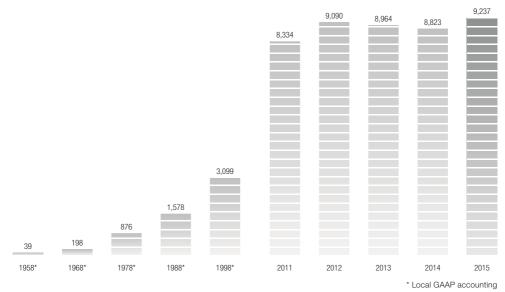
The Liebherr Group

Hans Liebherr established the company that bears his name in 1949. Since then it has grown into a group of more than 130 companies on all continents, employing 41,545 people at the latest count. Today, Liebherr is not only among the world's largest manufacturers of construction machinery, but is an acknowledged supplier of technically advanced, user-oriented products and services in many other fields of activity as well.

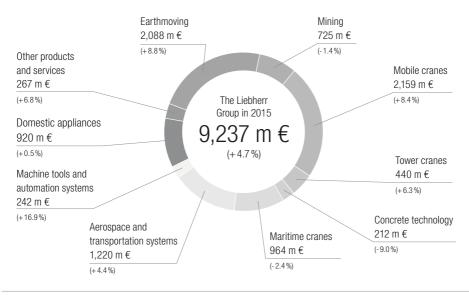


The family shareholders active in the Group (from left to right): Patricia Ruef, Stéfanie Wohlfarth, Jan Liebherr, Sophie Albrecht, Isolde Liebherr and Willi Liebherr





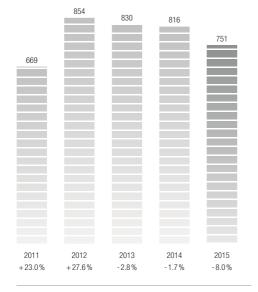
Turnover by product groups (variation compared to the previous year in %)



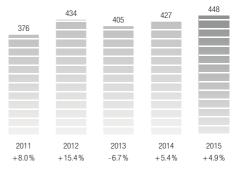
Investments

The Liebherr Group has always put emphasis on investing in its production facilities and in the international sales and service network. In 2015 investments totalled 751 million € and thus maintained the existing high level.

Investments in m €



Depreciation in m \in



Employees

In 2015, the number of employees increased slightly: at the end of the year, Liebherr employed 41,545 people.



Five-year summary

in m €	2011*	2012	2013	2014	2015
Sales revenue	8,334	9,090	8,964	8,823	9,237
Investments	669	854	830	816	751
Depreciation	376	434	405	427	448
Non-current assets	3,069	3,348	3,521	3,737	3,913
Current assets	7,568	7,840	7,998	8,111	8,349
Equity	5,904	6,274	6,442	6,525	6,761
Liabilities	4,733	4,914	5,077	5,323	5,501
Result after tax	484	552	364	316	294
Personnel expenses	1,777	1,986	2,100	2,181	2,331
	2011	2012	2013	2014	2015
Employees	35,333	37,801	39,424	40,839	41,545

 $^{^{\}star}$ Note: Only the 2011 amounts are based on IAS 19 (1998).

Liebherr-International AG: Company data

Head-office	CH-1630 Bulle/FR		
Share capital	CHF 100,000,000		
Shareholders	Liebherr family (100%)		
Administrative board	Dr. h.c. Willi Liebherr, Chairman Dr. h.c. Isolde Liebherr, Vice-Chairman Hubert Liebherr Sophie Albrecht Jan Liebherr Patricia Ruef Stéfanie Wohlfarth		
Managing directors	Andreas Boehm Stefan Heissler Uwe Rechtsteiner Denis Zosso		
Auditors	Ernst & Young AG, Berne		

The Group's Divisions



Earthmoving



Aerospace and transportation systems



Mining



Machine tools and automation systems



Mobile cranes



Domestic appliances



Tower cranes



Components



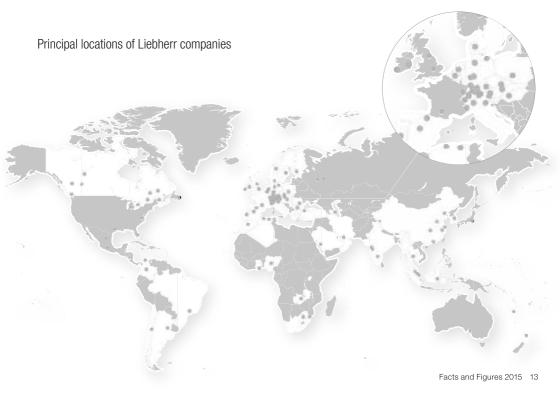
Concrete technology



Hotels



Maritime cranes



We Are a Family-Owned Company

Core Values

The Liebherr Group is one hundred percent family-owned. This situation has always determined our corporate culture and will continue to provide a firm foundation for our success.

Highest quality in everything we do We are a trustworthy partner

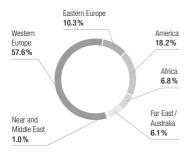
We accept responsibility

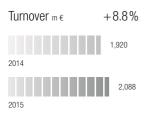
Our employees are a key factor in our success



In 2015 the earthmoving division recorded a turnover of 2,088 million €, an increase of 168 million € or 8.8 % compared with the previous year's figure.











The crisis in the worldwide extraction industries continued in the past year.

With this as a backdrop, the mining division recorded a turnover of 725 million €,

a slight decrease of 10 million € or 1.4 %.



Turnover by sales regions America 21.5% Eastern Europe 5.7% Western Africa Europe 20.6% 2.8% Near and Far East/ Middle East Australia 1.4% 48.0% Turnover m € -1.4% 735 2014

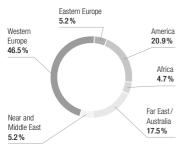
2015

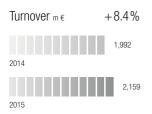




In 2015 Liebherr's turnover from mobile and crawler cranes was 2,159 million €. Despite the absence of upward movement in the mobile cranes market, the division's turnover rose by 167 million € or 8.4%.





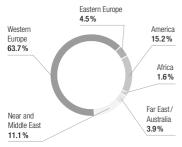


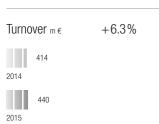




The tower cranes division recorded a gratifying increase in turnover of 26 million ϵ or 6.3% to a total of 440 million ϵ for the 2015 business year.





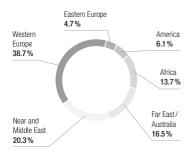








Last year Liebherr's turnover from truck mixers, concrete mixing plants and concrete pumps was 212 million €, a drop of 21 million € or 9.0%.





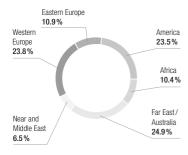


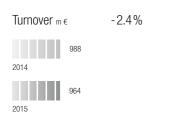




Following a most welcome increase in 2014, the maritime cranes division recorded a turnover at approximately the same level in 2015. Sales revenue totalled 964 million €, a slight drop of 24 million € or 2.4%.







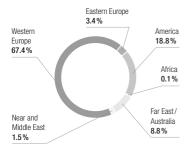


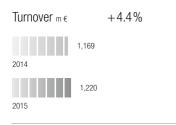


Aerospace and Transportation Systems

In 2015 the aerospace and transportation systems division increased its turnover by 51 million € or 4.4 % to 1,220 million €; sales revenue from both business areas was higher, with slightly more growth from transportation systems than from aerospace.







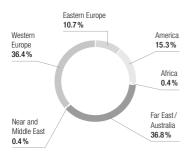




Machine Tools and Automation Systems

The machine tools and automation systems division made substantial progress in the past business year: turnover rose by 35 million € or 16.9 % to 242 million €.









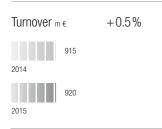


Domestic Appliances

The domestic appliances division's turnover in 2015 was 920 million €, 5 million € or 0.5 % above the previous year's figure.











In the past year, the components division benefited in particular from strong growth of the wind power industry. It also expanded its range of activities in numerous product areas, and enlarged its production facilities at various locations.















