Facts and Figures 2020

LIEBHERR

The Liebherr Group

Founded in 1949, the Group today comprises over 140 companies on all continents and employs 47,925 people. The Liebherr Group is a technology company with a broadly diversified product programme. The company is one of the world's largest manufacturers of construction machines, but also offers high-quality, use-oriented products and services in many other fields.

The family shareholders active in the Group (from left to right): Jan Liebherr, Stéfanie Wohlfarth, Sophie Albrecht, Philipp Liebherr, Patricia Rüf, Johanna Platt, Isolde Liebherr, Willi Liebherr

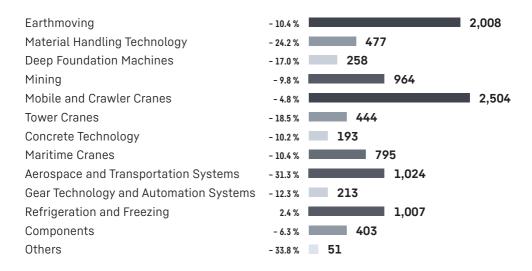


Sales revenue in € m



^{*} Restatement first time adoption of IFRS 9 / 15 / 16

^{**} Local GAAP accounting

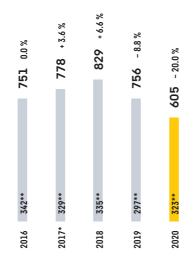


Investments

The Liebherr Group has always placed an emphasis on investing in its production facilities and in the international sales and service network. As a result, significant investments were made last year, totalling \pounds 605 million.

Investments in € m

Depreciation in € m

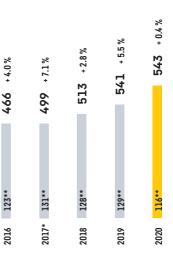


* Restatement first

time adoption of IFRS 9 / 15 / 16

** of which, rental

fleet



Facts and Figures 2020

Employees

In 2020, the number of employees decreased slightly: at the end of the year, Liebherr employed 47,925 people.

Employees by regions compared to previous year



47,925 employees -124

European Union

34,751 employees (-294)

Non-EU countries

4,721 employees (+ 418)

North America

1,757 employees (-160)

Central and South America

1,763 employees (-28)

Africa / Near and Middle East 1,033 employees (-90)

Asia and Oceania

3,900 employees (+30)

Five-Year Summary


in € m	2016	2017R*	2018	2019	2020
Sales revenue	9,009	9,812	10,551	11,750	10,341
Investments	751	778	829	756	605
Depreciation	466	499	513	541	543
Non-current assets	4,089	4,190	4,433	4,372	4,011
Current assets	8,572	9,012	9,352	9,916	9,722
Equity	7,051	7,369	7,570	7,884	7,784
Liabilities	5,610	5,833	6,215	6,404	5,949
Result after tax	298	319	321	429	7
Personnel expenses	2,413	2,538	2,790	2,980	2,847
	2016	2017	2018	2019	2020
Employees	42,308	43,869	46,169	48,049	47,925

 $^{^{}st}$ Restatement first time adoption of IFRS 9 / 15 / 16

Liebherr-International AG: Company Information

Head office	CH-1630 Bulle/FR	
Share capital	CHF 100,000,000	
Shareholders	Liebherr family (100%)	
Administrative board	Dr. h.c. Willi Liebherr, Chairman	
	Dr. h.c. Isolde Liebherr, Vice-Chairman	
	Hubert Liebherr	
	Sophie Albrecht	
	Jan Liebherr	
	Patricia Rüf	
	Stéfanie Wohlfarth	
	Johanna Platt	
	Philipp Liebherr	
Managing directors	Andreas Böhm, Dr. Rolf Geyer, Stephan Raemy, Uwe Rechtsteiner	
Auditors	Ernst & Young AG, Berne	

The Group's Product Segments



Principal locations of Liebherr companies



Core Values

We are a family-owned company

The Liebherr Group is one hundred percent family-owned. This situation has always determined our corporate culture and will continue to provide a firm foundation for our success.

We are independent

We accept responsibility

Highest quality in everything we do

We are a trustworthy partner

We are innovative

Our employees are a key factor in our success

Earthmoving

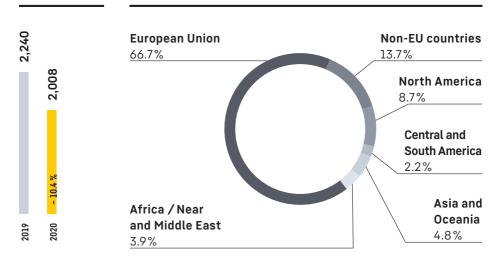
Liebherr's Earthmoving product segment posted sales of € 2,008 million in 2020, representing a € 232 million or 10.4% decrease compared with the year before.



Investments in € m* Employees*

2020

^{*} includes earthmoving and material handling technology



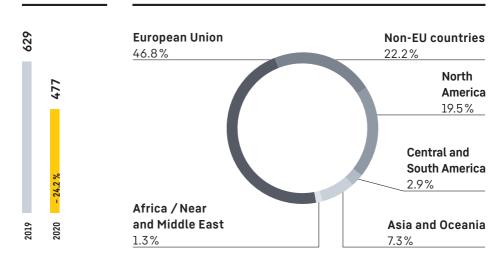
Material Handling Technology

Revenue generated by Liebherr's Material Handling Technology product segment amounted to € 477 million in 2020, representing a € 152 million or 24.2% decrease compared with the previous year.



Investments in € m* Employees*

^{*} includes earthmoving and material handling technology

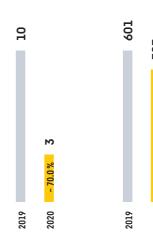


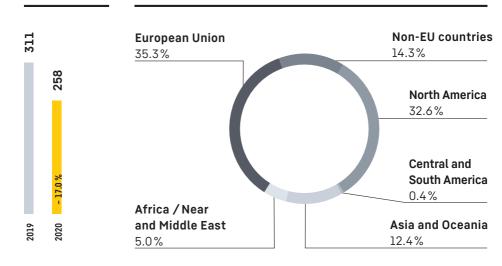
Deep Foundation Machines

Liebherr's Deep Foundation Machines product segment posted sales of € 258 million in the 2020 financial year. This represents a € 53 million or 17.0% decrease compared with the year before.



Investments in € m







Mining

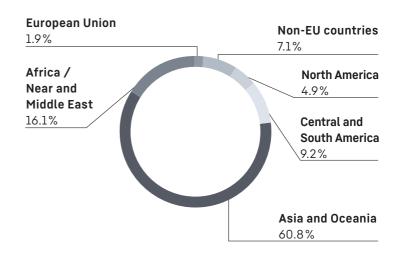
In the Mining product segment, Liebherr achieved revenues of $\[\]$ 964 million, which means a decrease in sales by $\[\]$ 105 million, or 9.8%, compared to the previous year.



Investments in € m





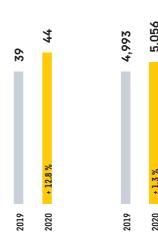


Mobile and Crawler Cranes

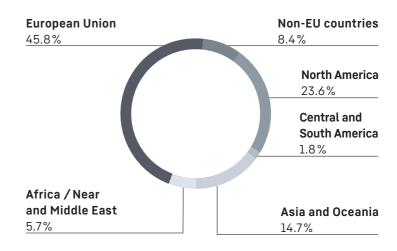
Revenue generated by the Mobile and Crawler Cranes product segment amounts to € 2,504 million in 2020, representing a decrease of € 127 million or 4.8 % compared with the previous year.









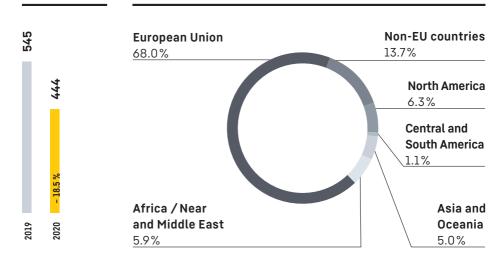


Tower Cranes

Revenue generated by the Tower Cranes product segment in 2020 amounted to € 444 million, representing a € 101 million decrease or 18.5% compared with the previous year.



Investments in € m **Employees** 2020




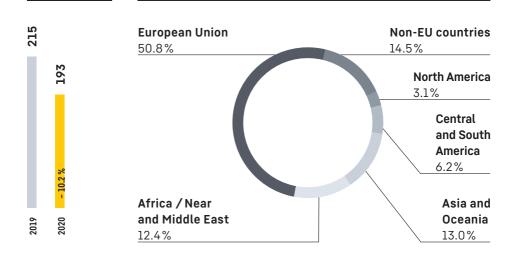
Concrete Technology

The Concrete Technology product segment recorded sales revenues of € 193 million for 2020. This represents a € 22 million or 10.2% decrease compared with the year before.



Investments in € m





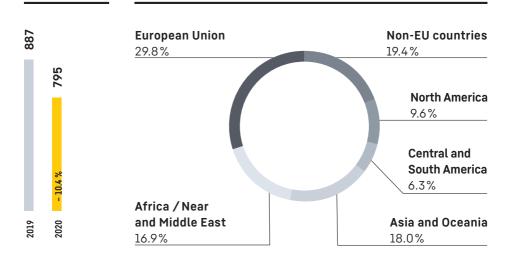
Maritime Cranes

The Maritime Cranes product segment recorded sales revenues of € 795 million for 2020, representing a € 92 million or 10.4% decline compared with the year before.



Investments in € m **Employees**

2020

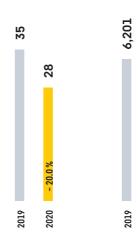


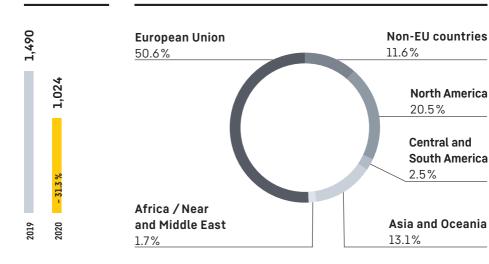
Aerospace and Transportation Systems

In its Aerospace and Transportation Systems product segment, Liebherr achieved sales of € 1,024 million, which represents a decrease of € 466 million, or 31.3% compared to the previous year.



Investments in € m






Gear Technology and Automation Systems

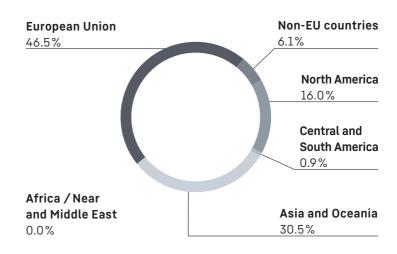
Revenue generated by the Gear Technology and Automation Systems product segment amounted to € 213 million in 2020, representing a € 30 million or 12.3% decrease year-on-year.



Investments in € m





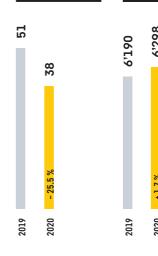



Refrigeration and Freezing

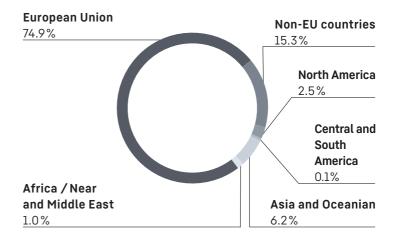
Liebherr's Refrigeration and Freezing product segment posted sales of € 1,007 million in the 2020 financial year. This corresponds to an increase of € 24 million or 2.4% year-on-year.



Investments in € m









Components

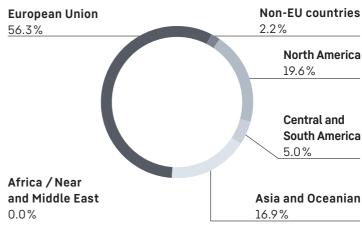
Liebherr's Components product segment, which produces individual components and system solutions for mobile and stationary machinery, recorded sales of $\[mathebox{0.65\line$



Investments in € m







LIEBHERR

Liebherr-International AG • CH-1630 Bulle / FR Phone: +41 26 913 31 11 • Fax: +41 26 913 31 31 • www.liebherr.com