


Introduction

Founded in 1961, Liebherr-France SAS is responsible for development and production of Liebherr Group crawler excavators in Colmar (France). Its current product range includes around 30 crawler excavator models, from the R 914 Compact to the R 998 SME, designed for use in earthmoving and quarrying. Since the 1980s, Liebherr-France SAS has been designing and manufacturing crawler excavators for special applications such as selective deconstruction and material handling work, material transport, tunnelling and even maritime applications. Special designs are in fact part of the DNA and history of the company.

To satisfy growing demand and meet customers' requirements, the **Liebherr Application Center** was created in 2020 to develop the production of **custom** crawler excavators. Special requests from customers are studied by a **team of specialists** with product-related expertise and applications knowledge. The aim is to offer the best solution, most closely matched to the customer's needs.

By meeting customers' special requests with suitable solutions, sometimes ones never before seen by our customers, the **Liebherr Application Center** ensures Liebherr quality out of the factory. The feasibility and adaptability study for the standard range comes with **guaranteed CE certification**, **manufacturer-level quality** and high **spare part availability**.



Advantages of custom solutions





Custom solutions

- First assembly, without modification of the finished machine
- Restrictions on machine transport factored in from the design stage





Manufacturer's

guarantee



Specialist team

- In the manufacturer's factory
- Sales technical support
- Dedicated design office
- After-sales support
- Dedicated manufacturing and production facilities



Availability of spare parts



Contents

1. Available excavator options Operator's cab with hydraulic elevation	A
30° tiltable operator's cab	
Dust suppression system	
Hydraulic variable gauge VH-HD undercarriage	
2. Special equipment	
Custom height-adjustable boom	
Custom Multi-User gooseneck boom	
Boom and demolition stick	
Height-adjustable boom / quick coupler / stick options .	18
Basic boom / equipment options	
3. Preparing for tool mounting	
Shears on boom head	
Shears on stick head	
4. Special applications	
Dredging excavator on barge at maritime site	30
Sheet pile driving	
Slag processing	
Selective deconstruction	

Operator's cab with hydraulic elevation





R 945

R 945

Customer benefits

- 2.50 m extra vertical view
- 2 m extra forward view
- Better view vs standard cab
- Enhanced safety
- Comfort and versatility in use
- Precision work
- Time savings and productivity gains

Applications

 Selective deconstruction work, recycling, emptying pits, special earthmoving and a range of forestry applications

- TOPS or ROPS variants
- Uppercarriage and operator's cab access adapted
- Front and right side camera
- Elevation controlled by left mini-joystick
- Safety circuit

30° tiltable operator's cab





R 930 R 938

Customer benefits

- Operator's cab tiltable 30° upwards for best possible view of the work area
- Better view vs standard cab
- Enhanced safety
- Comfort and versatility in use
- Precision work
- Time savings and productivity gains

Applications

 Selective deconstruction work and special earthmoving

- ROPS demolition operator's cab with full protective grille
- Laminated safety glass
- Uppercarriage and operator's cab access adapted
- Front and right side camera
- Operator's cab controlled by right mini-joystick

Dust suppression system



Customer benefits

- Increased safety
- Comfort and versatility in use
- Time savings and productivity gains: no more need to have an additional machine on site for dust suppression

Applications

 Selective deconstruction work, loading and special earthmoving

- 4 water nozzles on stick head, mounted on the change levers
- Maximum flow rate 30 l/min, maximum pressure 250 bars
- High-pressure lance

Hydraulic variable gauge VH-HD undercarriage





R 945

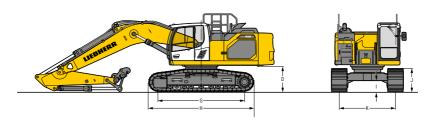
R 945

Customer benefits

- Easy to transport
- Increased stability

Applications

 Selective deconstruction work, earthmoving, loading and special earthmoving



Model	Gauge (mm) (K)	Wheel base (mm) (G)	Undercar- riage ground clearanc (I)		Counterweight ground clear- ance (D)	Undercar- riage length (H)	Chains
R 924	2,000-2,800	3,800	405	1,075	1,130	4,690	D6C
R 930	2,280-3,180	4,090	410	1,140	1,220	5,020	D7
R 945	2,380-3,330	4,390	442	1,140	1,295	5,370	D7G
R 956	2,380-3,430	4,980	350	1,135	1,070	6,040	D8

Extra dimensions on request

Option already developed for R 930 + R 945 + R 956

Contents

1. Available excavator options Operator's cab with hydraulic elevation	
2. Special equipment Custom height-adjustable boom	
3. Preparing for tool mounting Shears on boom head	
4. Special applications Dredging excavator on barge at maritime site	31 32



Examples of applications

- Selective deconstruction work
- Recycling
- Emptying pits
- Special earthmoving



Specifications

- Kinematics and dedicated load chart
- Custom storage platforms for associated equipment



Customer benefits

- Comfort and versatility in use
- Precision work
- Time savings and productivity gains
- Extra reach



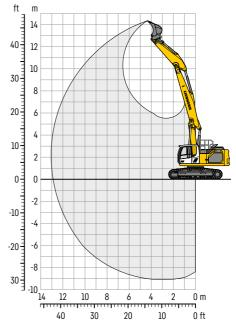
Custom height-adjustable boom

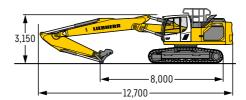


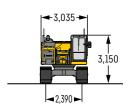
R 930

Configuration

- NLC undercarriage
- 600 mm three-grouser track pads
- 6.20 t counterweight
- 8.40 m height-adjustable boom
- 3.20 m stick
- SWA 48 quick coupler
- Excavator weight*: 34,060 kg
- Tool weight*: 2,100 kg at 360°
- Max. reach at ground level: 12.9 m
- Max. digging depth: 9 m
- Max. piercing height: 14.2 m







Option already developed for R 930

^{*} depending on machine configuration

Custom height-adjustable boom



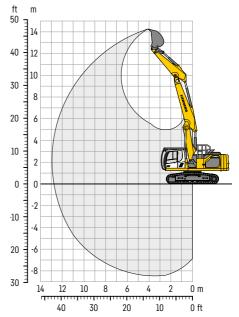
R 938

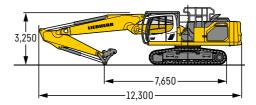
Configuration

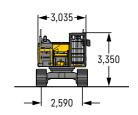
- LC undercarriage
- 600 mm three-grouser track pads
- 9.40 t counterweight
- 8.00 m height-adjustable boom
- 3.25 m stick
- SWA 66 quick coupler
- 30° tiltable operator's cab
- SF120 operator's cab pressurisation system
- Excavator weight*: 44,150 kg
- Tool weight*: 3,800 kg
- Max. reach at ground level: 12.8 m
- Max. digging depth: 8.4 mMax. piercing height: 14.2 m
- riax. piereing height. 14.2 m



Option already developed for R 938







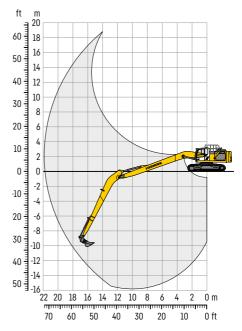
Custom Multi-User gooseneck boom

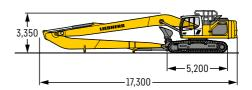


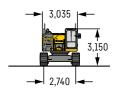
R 938

Configuration

- WLC undercarriage
- 900 mm three-grouser track pads
- 11.80 t counterweight
- 12.00 m Multi-User boom
- 9.50 m Multi-User stick
- Excavator weight*: 39,000 kg
- 0.50 m³ bucket
- Max. reach at ground level: 21.7 m
- Max. digging depth: 15.8 mMax. piercing height: 18.7 m







Option already developed for R 938 + R 945 Further available Multi-User equipment in our R 922 - R 992 Multi-User brochure

^{*} depending on machine configuration

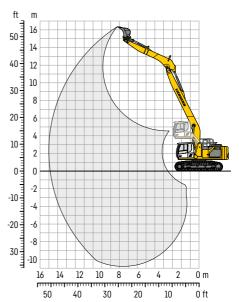
Custom Multi-User gooseneck boom

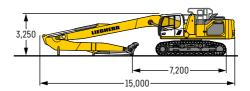


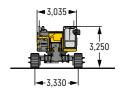
R 945

Configuration

- VH-HD undercarriage
- 750 mm three-grouser track pads
- 11.80 t counterweight
- 10.20 m Multi-User gooseneck boom
- 5.70 m Multi-User stick
- Operator's cab with hydraulic elevation
- Operator's cab with sliding door
- Foaming for stick and boom for underwater applications
- Excavator weight*: 59,850 kg
- 1.45 m³ bucket
- Max. reach at ground level: 16.8 m
- Max. digging depth: 10.8 mMax. piercing height: 16.2 m







Option already developed for R 938 + R 945 Further available Multi-User equipment in our R 922 - R 992 Multi-User brochure

^{*} depending on machine configuration

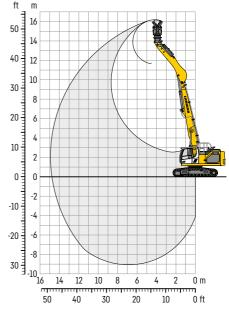
Boom and demolition stick

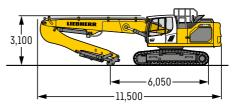


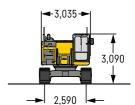
R 926

Configuration

- NLC undercarriage
- 600 mm three-grouser track pads
- 7.50 t counterweight
- 7.80 m demolition boom
- 5.00 m demolition stick
- Max. reach at ground level without tool: 12.9 m
- Max. piercing height without tool: 13.8 m
- Excavator weight*: 31,300 kg
- Tool weight* transversal position:
 1.800 kg
- Tool weight* longitudinal position:3,100 kg







Model	Gauge (mm) (K)		Undercarriage ground clearance (I)		Counterweight ground clearance (D)	Undercarriage length (H)
R 926 NLC	2,590	3,830	495	965	1,115	4,625

Option already developed for R 926

^{*} depending on machine configuration

Height-adjustable boom / quick coupler / stick options



R 945

8.00 m height-adjustable boom - Quick coupler - 3.4 m stick extension, or tool

- Kinematics study and load chart
- Quick coupler on height-adjustable boom
- Stick extension with quick coupler
- Solidlink on both quick couplers
- Hydraulic variable gauge undercarriage (VH-HD) (optional)
- Operator's cab with hydraulic elevation (optional)
- SBL30 operator's cab air filtration and pressurisation system (optional)
- GTS 13 kW generator kit
- Deflector blades

Height-adjustable boom / quick coupler / stick options

R 945

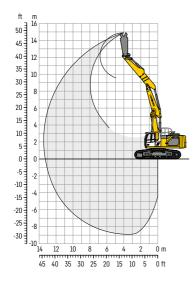
VH-HD undercarriage 600 mm three-grouser track pads 8.40 t counterweight 8.00 m height-adjustable boom 1.20 m stick SWA 77 quick coupler

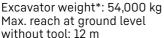
3.40 m stick extension Tool: Weight depends on configuration

2.250 kg shears

Working height 12.00 m (without tool)

Tool: Weight depends on configuration 6,650 kg shears Working height 9.50 m (without tool)

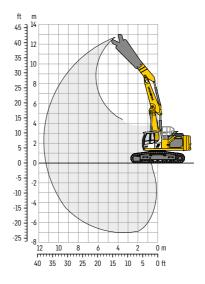




Max. piercing height without tool: 10.3 m

Tool weight*: 2,600 kg





Excavator weight*: 54,000 kg Max. reach at ground level without tool: 9.8 m

Max. piercing height without tool: 7.3 m

Tool weight*: 7,800 kg

^{*} depending on machine configuration

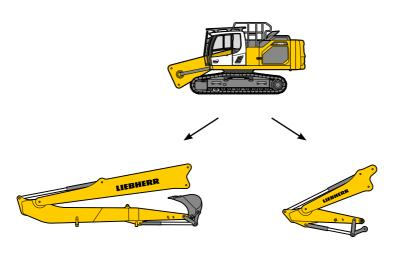
Basic boom / equipment options

Specifications

- Kinematics study and load chart
- Basic boom with quick coupler
- Multi-User equipment
- Earthmoving equipment
- Removable counterweight for Multi-User equipment

R 938

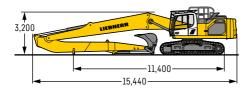
- 3.30 m basic boom with quick coupler
- WLC undercarriage
- 600 mm three-grouser track pads
- 9.40 t counterweight
- 3.30 m basic boom

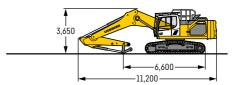


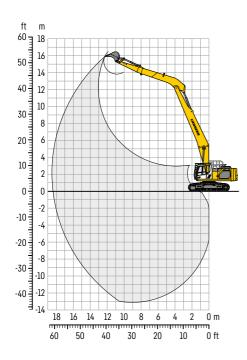
- 2.40 t extra counterweight
- 7.70 m Multi-User gooseneck boom
- 7.70 m Multi-User stick
- 0.75 m3 bucket*
- Max. reach at ground level: 18.3 m
- Max. digging depth: 13.1 m
- Max. piercing height: 15.8 m
- Excavator weight**: 46,000 kg
- * depending on digging material density
- ** depending on excavator configuration

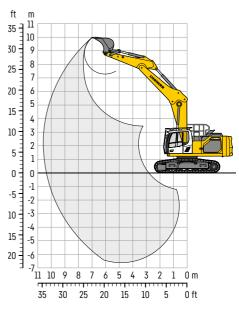
- 3.95 m gooseneck boom
- 2.90 m stick
- SWA 66 quick coupler
- 2.00 m3 bucket*
- Max. reach at ground level: 10.4 m
- Max. digging depth: 6.6 m
- Max. piercing height: 10.0 m
- Excavator weight**: 42,000 kg

Basic boom / equipment options









Contents

1. Available excavator options	
Operator's cab with hydraulic elevation	6
30° tiltable operator's cab	
Dust suppression system	
Hydraulic variable gauge VH-HD undercarriage	
2. Special equipment	
Custom height-adjustable boom	17
Custom Multi-User gooseneck boom	
Boom and demolition stick	
Height-adjustable boom / quick coupler / stick options Basic boom / equipment options	
Basic boom / equipment options	2U
3. Preparing for tool mounting	
Shears on boom head	25
Shears on stick head	26
4. Special applications	
Dredging excavator on barge at maritime site	30
Sheet pile driving	
Slag processing	
Selective deconstruction	



Exemples d'applications

- Selective deconstruction work
- Recycling



Specifications

- Kinematics and dedicated load chart



Customer benefits

- User comfort
- Precision work
- Time savings and productivity gains
- Reduced fuel consumption thanks to hydraulic optimisation



Shears on boom head



R 938

Configuration

- NLC undercarriage
- 600 mm three-grouser track pads
- 9.40 t counterweight
- 6.70 m height-adjustable boom
- Excavator weight: 36,000 kg
- LaBounty MSD 2500R shears 6,700 kg

- Adapting hydraulic system and lubrication system
- Adapting equipment to facilitate transport
- Tool adjustment and installation at factory

Shears on stick head



R 998 SME

Configuration

- LC-V undercarriage
- 600 mm two-grouser track pads
- 18.0 t counterweight
- 7.20 m SME gooseneck boom
- 2.90 m SME stick
- Quick coupler
- Excavator weight: 103,000 kg
- MBI SH1500R shears 15,000 kg

- Adapting hydraulic system
- Adapting equipment to facilitate transport
- Tool adjustment and installation at factory

Contents

1. Available	e excavator options	
Operator's	cab with hydraulic elevation	6
	e operator's cab	
	ression system	
	variable gauge VH-HD undercarriage	
2. Special e	equipment	
	eight-adjustable boom	13
	ulti-User gooseneck boom	
	demolition stick	
	ustable boom / quick coupler / stick options	
	m / equipment options	
3. Preparin	g for tool mounting	
	boom head	25
	stick head	
	applications	
Dredging e	excavator on barge at maritime site	30
Sheet pile	driving	31
Slag proce	essing	32
Selective d	deconstruction	33

4

Dredging excavator on barge at maritime site



P 992
Preparing to install the excavator on a barge

Customer benefits

- User comfort
- Time savings and productivity gains
- Improved reliability machine configured to its working environment

Applications

- Dredging work, port maintenance, loading/unloading barges
- Additional protection for working in a corrosive environment (sea water)

Specifications

Protection from corrosion:

- Hydraulic cylinders
- Equipment watertightness
- Radiator
- Wire harnesses
- Paint
- Others as required
- Screws, bolts and hinges in stainless steel

Compressor for equipment pressurisation
Preparing for underwater work with a hydraulic hammer
Elastic base to limit vibration

Sheet pile driving



R 956Preparing to mount a vibratory hammer

Configuration

with a stick extension

- VH-HD undercarriage
- 750 mm three-grouser track pads
- 11.0 t counterweight
- 6.30 m height-adjustable boom
- 3.35 m stick
- Quick coupler
- Excavator weight without tool 72 t
- Hook working height 15 m

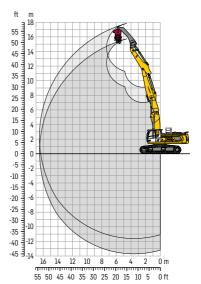
Tool:

- 3.10 m stick extension (without cylinder, with material handling stick-type bucket kinematics)
- Vibratory hammer
- Total weight: 4,000 kg

Sheet pile:

Max weight: 3,200 kgHeight: 10.0 to 14.0 m

Option already developed for R 956



Customer benefits

- User comfort thanks to better view
- Time savings and productivity gains
- Enhanced reliability machine configured to its working environment

- Hydraulic variable gauge VH-HD undercarriage
- Operator's cab with hydraulic elevation
- Height-adjustable boom
- Extra hydraulic system for using extension
- Preparing hydraulics for using vibratory hammer

4

Slag processing



R 980 SME

Applications

 Slag processing, work in high-temperature environments

Customer benefits

- Safety during loading
- User comfort thanks to airtight operator's cab
- Time savings and productivity gains
- Enhanced reliability machine configured to its working environment

- Operator's cab with windows suited to high temperatures and air conditioning with improved cooling
- Operator's cab air filtration and pressurisation system
- Automatic fire-extinguishing system
- Adapted central lubrication system
- Heat shielding for hoses and exposed parts of the machine

Selective deconstruction





R 938 R 938

Applications

Selective deconstruction, waste sorting centre

Customer benefits

- User comfort
- Time savings and productivity gains
- Enhanced reliability machine configured to its working environment

- 30° tiltable operator's cab with full protective grille independent of the cab
- Different undercarriages available
- Custom height-adjustable boom
- Water fogging system
- Operator's cab pressurisation system
- Side protection for hoses
- Emergency stops with shut-off valve

FR-14501956-web-04.24_enGB Subject to change without notice.

The Liebherr Group



Global and independent: more than 70 years of success

Liebherr was founded in 1949 when, with the development of the world's first mobile tower crane, Hans Liebherr laid the foundations for a family business now employing nearly 51,000 people and comprising over 140 companies across every continent. The parent company is Liebherr-International AG in Bulle, Switzerland, whose associates are exclusively members of the Liebherr family.

Leaders and pioneers

Liebherr is a pioneer and its forward-looking approach has seen it make important contributions to technology history over a wide variety of industries. Employees throughout the world continue to share the courage of the founder, sharing a passion to produce innovative products and a determination to provide world-leading equipment and machinery.

Diversified portfolio

The company is one of the world's biggest construction equipment manufacturers and provides high-quality, user-oriented products and services to sectors including: earthmoving, material handling, deep foundations, mining, mobile and crawler cranes, tower cranes, concrete production and distribution, maritime cranes, aerospace and transportation, gear technology and automation, refrigeration and freezing, components and hotels.

Customised care

Liebherr solutions are characterised by precision, implementation and longevity. The company is committed to technological excellence and to providing customers with solutions that match their needs exactly. That customer focus does not end with delivery of a product but continues through a comprehensive range of back-up and support services.